

K Body REVO parallel clamps KRE/KREV

The **EVOLUTION** of the K Body REVO parallel clamps

With greater power and safety in a new design







Powerful and safe

They securely clamp with a clamping force of up to 8.000 N:

- due to the metal-reinforced plastic housing
- due to the optimised sliding arm with double slide protection: It holds the clamp reliably with the set clamping force and prevents any unintentional slipping of the sliding arm in the unclamped condition

Versatile and well thought out

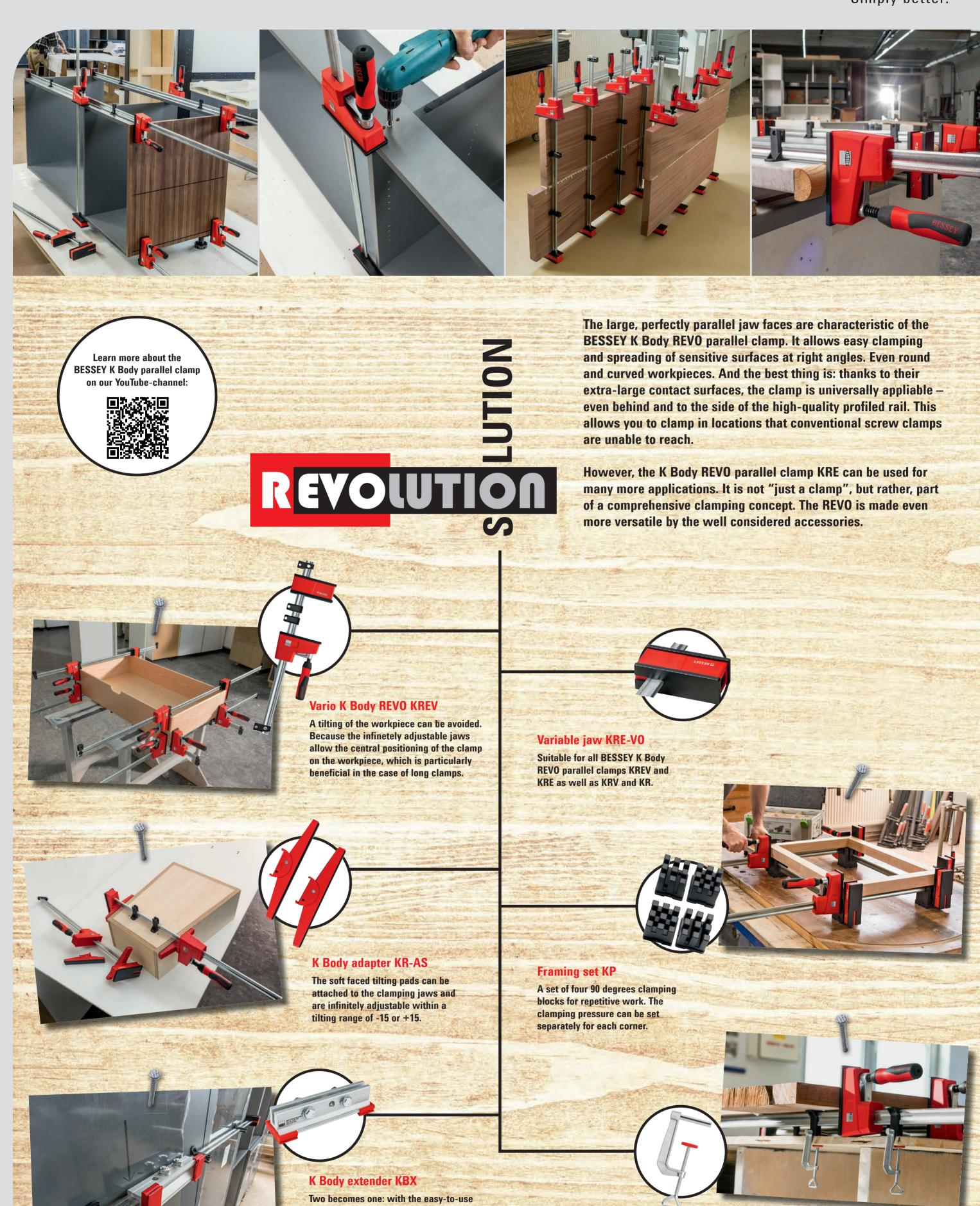
The clamps provide an enormous number of possible applications:

- due to ingenious accessories, such as tilting adapter, frame press set, clamp extension and table clamp
- the ergonomically formed 2-component symmetrical plastic handle with hexagon socket means the clamping force can be comfortably applied (max. torque 17 Nm)
- the continuously adjustable head for the KREV Vario version enables the clamp to be positioned in the middle of the workpiece for optimum weight distribution

The **EVOLUTION** of the K Body REVO parallel clamps

More than a clamp — a clamping concept!





extension made of sturdy aluminum the

clamping width can be increased up to 5 m.

Table clamp TK6

to the work surface.

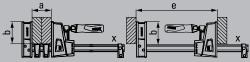
Securely attaches the clamp

- Clamping force up to 8.000 N
- Very large parallel clamping surfaces with 3 removable pressure caps
- Metal-reinforced plastic housing and optimised sliding arm with double slide protection for more power and safety: The set clamping force is maintained and the sliding arm cannot unintentionally slip in the unclamped condition
- Can be converted without tools for spreading tasks
- High-quality 2-component symmetrical plastic handle with hexagon socket for the comfortable application of the clamping force (max. torque 17 Nm)
- KREV with continuously adjustable and fixable upper section for optimum positioning on the workpiece
- Variable jaw KRE-VO suitable for all BESSEY K Body REVO parallel clamps KRE and KREV as well as KR and KRV
- KP Framing System (from 30 cm to 250 cm/12"-98") with four 90° KP **Blocks**
- Separately adjustable clamping force with 2 inserted clamps per corner
- Lightweight / easy to assemble
- On carded hang pack
- Adapter with tilting clamping jaws with a tilt range of -15° to +15°
- Clamping on sloping and parallel surfaces
- On carded hang pack
- Connect any two K Body parallel clamps to increase the clamping capacity. The connector is made of robust aluminum.
- Comes with two red adapters. Use with Series KRE / KREV and KR / KRV. Not required for joining Series K.
- On carded hang pack
- Especially for DIY applications and domestic appliances
- Special accessory for angle clamps WS 3/WS 6, screw clamp S 10 and K Body REVO parallel clamps KRE / KREV and KR / KRV to hold them to a work surface edge



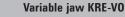
K Body REVO KRE and Vario K Body REVO KREV

	Order- No.	←a →	← b →	←e →	←X →	44	0	
		mm	mm	mm	mm	kg	qty.	V3
	KRE30-2K	300	95	255-390	29 x 9	2.15	2	
	KRE60-2K	600	95	255-730	29 x 9	2.76	2	
	KRE80-2K	800	95	255-930	29 x 9	3.10	2	
,	KRE100-2K	1000	95	255-1130	29 x 9	3.45	2	
	KRE125-2K	1250	95	255-1355	29 x 9	3.87	2	
	KRE150-2K	1500	95	255-1610	29 x 9	4.28	2	
	KRE200-2K	2000	95	255-2080	29 x 9	5.09	2	
	KRE250-2K	2500	95	255-2580	29 x 9	6.05	2	
	KREV100-2K	1000	95	260-1130	29 x 9	3.85	2	
	KREV150-2K	1500	95	260-1610	29 x 9	4.25	2	
	KREV200-2K	2000	95	260-2080	29 x 9	5.30	2	
	KREV250-2K	2500	95	260-2580	29 x 9	6.30	2	











Order- No.	Suitable for	4	Ø	
		kg	qty.	V3
KRE-V0	KRE / KREV / KR / KRV	0.59	1	















Framing set KP

Order- No.	Suitable for	44	Ø	
		kg	qty.	V3
KP	KRE / KREV / KR / KRV / K	0.55	12	

Contents: 4 rail couplings and 4 adapters



Tilting K Body clamp adapter KR-AS (2 pcs./bag)

Order- No.	Suitable for	44	Ø	
		kg	qty.	V3
KR-AS	KRE/KREV/KR/KRV	0.18	12	









K Body Extender KBX

Order- No.	Suitable for	4	Ø	
		kg	qty.	V3
KBX20	KRE / KREV / KR / KRV / K	0.75	12	



Table clamp TK6

Order- No.	Suitable for	△ △	Ø	
		kg	qty.	V3
TK6	KRE / KREV / KR / KRV	0.10	10	